
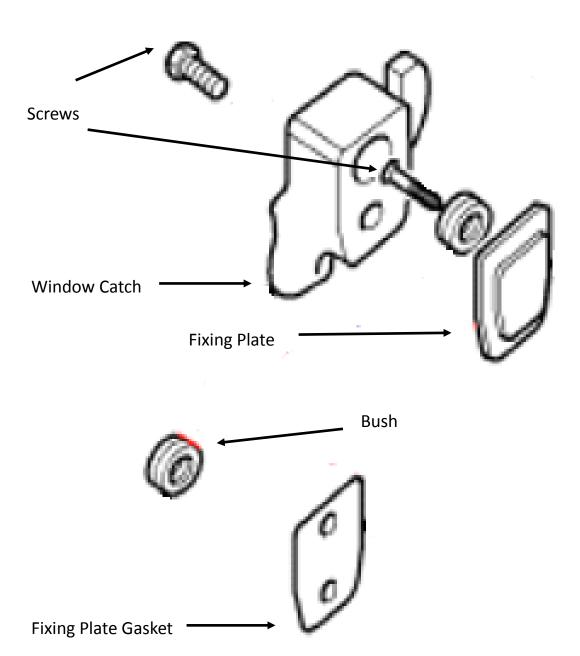


## MASAI WINDOW CATCH


ILLUSTRATED FITTING MANUAL



Screwdriver



This diagram shows the assembly of a side window catch, and both the left and right hand sides fit together the same way. Please note that the bush will need to be gently hammered into place as it is a tight fit. The black painted screw is ideally used on the tapered end of the catch.





Unit 5, Eastern Park, Eastern Avenue, Lichfield, Staffordshire, WS13 7SY. United Kingdom.

Tel: +44(0)1543-254507 Fax: +44(0)1543-418665

Email: info@masai.co

